

01

30" Ø CULVERT DETAILS

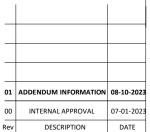
SCALE 1:40

GENERAL NOTES:

These drawings are intended solely to act as an aid when designing a wall. This drawing should not be used for final design or construction.

Each site-specific wall should be certified and signed by a registered geotechnical engineer in the State or Province that it is being built.

The accuracy and use of the details in this document are the sole responsibility of the user.



REMARKS:

PURPOSE OF ISSUE:

INFORMATION

REVIEW / APPROVAL
PRODUCTION

SHEET CONTENT

MAGNUMSTONE®
GENERAL INFORMATION

30" Ø CONCRETE CULVERT DETAILS

SHEET REFERENCE

103

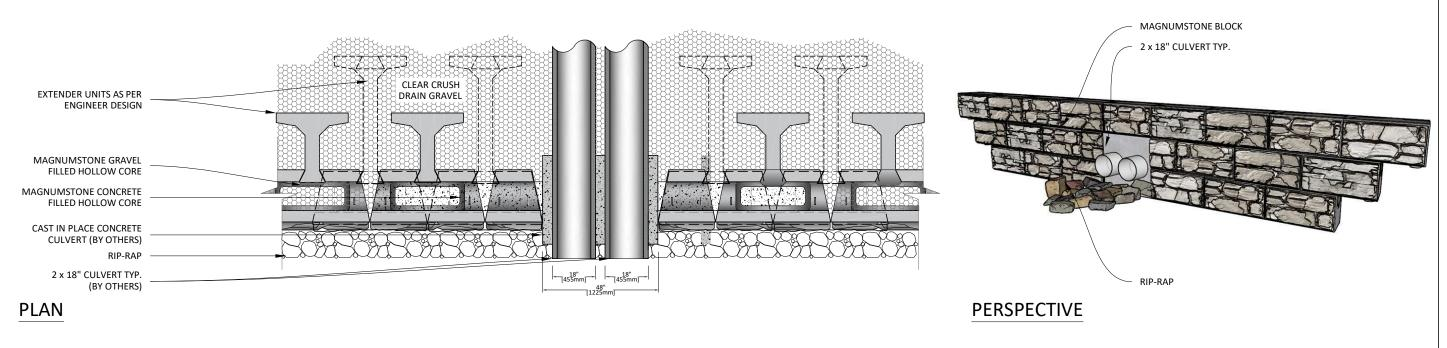
1112-MS-ETC

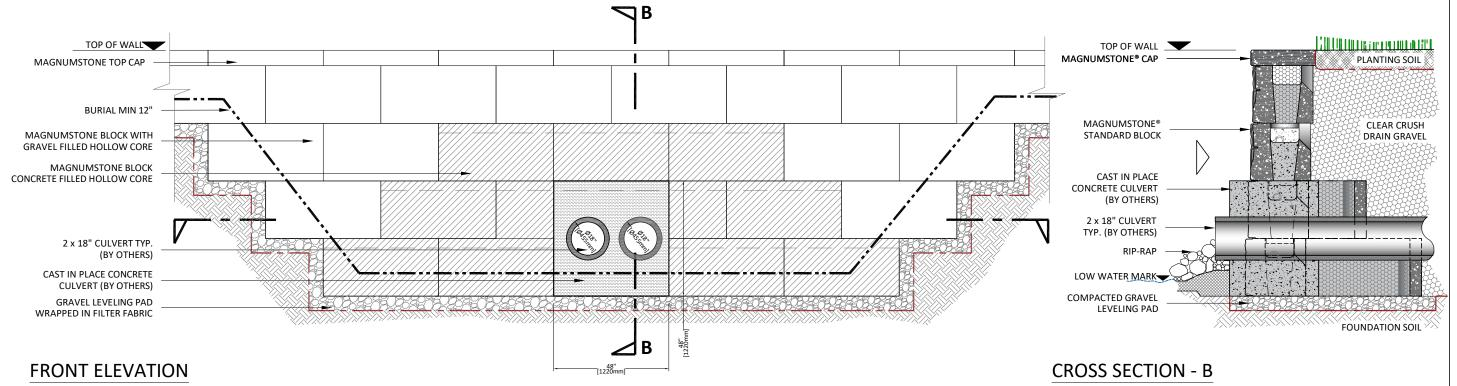
DRAWING INFORMATION

SCALE: AS INDICATED
PAPER SIZE: 17" WD X 11" HT

PAPER SIZE:







02

18" Ø CULVERT DETAILS

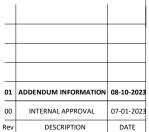
SCALE 1:40

GENERAL NOTES:

These drawings are intended solely to act as an aid when designing a wall. This drawing should not be used for final design or construction.

Each site-specific wall should be certified and signed by a registered geotechnical engineer in the State or Province that it is being built.

The accuracy and use of the details in this document are the sole responsibility of the user.



REMARKS:

PURPOSE OF ISSUE:

INFORMATION

REVIEW / APPROVAL
PRODUCTION

SHEET CONTENT

MAGNUMSTONE®
GENERAL INFORMATION

18" Ø CONCRETE CULVERT DETAILS

SHEET REFERENCE

102

1112-MS-ETC

DRAWING INFORMATION

SCALE: AS INDICATED
PAPER SIZE: 17" WD X 11" HT

PAPER SIZE: PREPARED BY:

ZE: 17" W

MagnumStone RETAINING WALLS