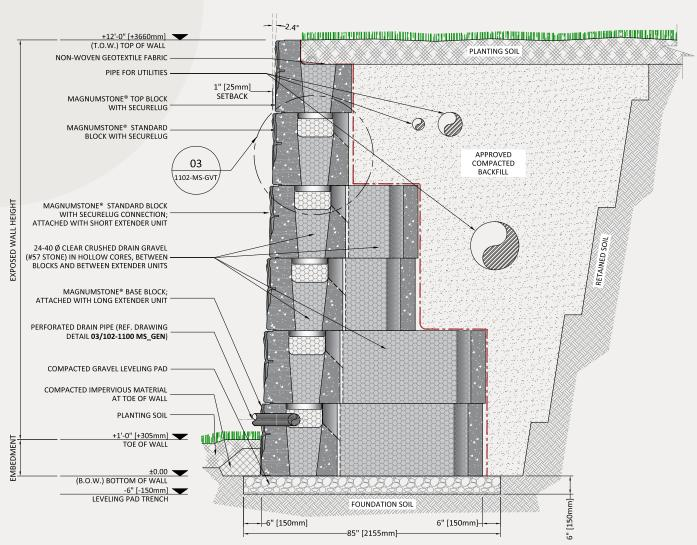
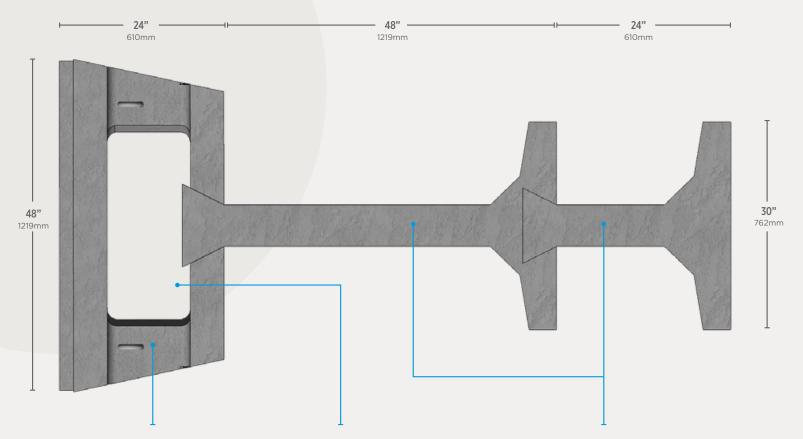


YOUR GRAVITY WALL JUST GOT TALLER

MagnumStone® Gravity Retaining Wall Extenders replace Geogrid reinforcements by using a tongue-and-groove concrete system to meet or exceed the demands of engineers. This system reduces the massive footprint of traditional cantilevered gravity retaining walls and gives developers and owners greater use of land above the wall.







MAGNUMSTONE® UNIT

Units are made from high strength, wet cast concrete to provide durability and resistance to weathering.

HOLLOW CORE

Makes it easy to saw cut, add special lighting, or place fence posts into when adding creative details.

4FT & 2FT EXTENDERS

MagnumStone® Extenders can be used in any combination of standard lengths.



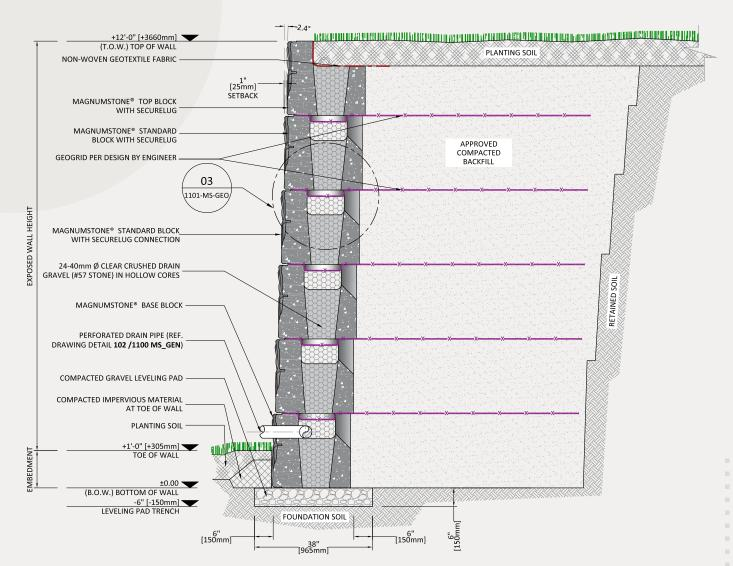
GEOGRID WALLS

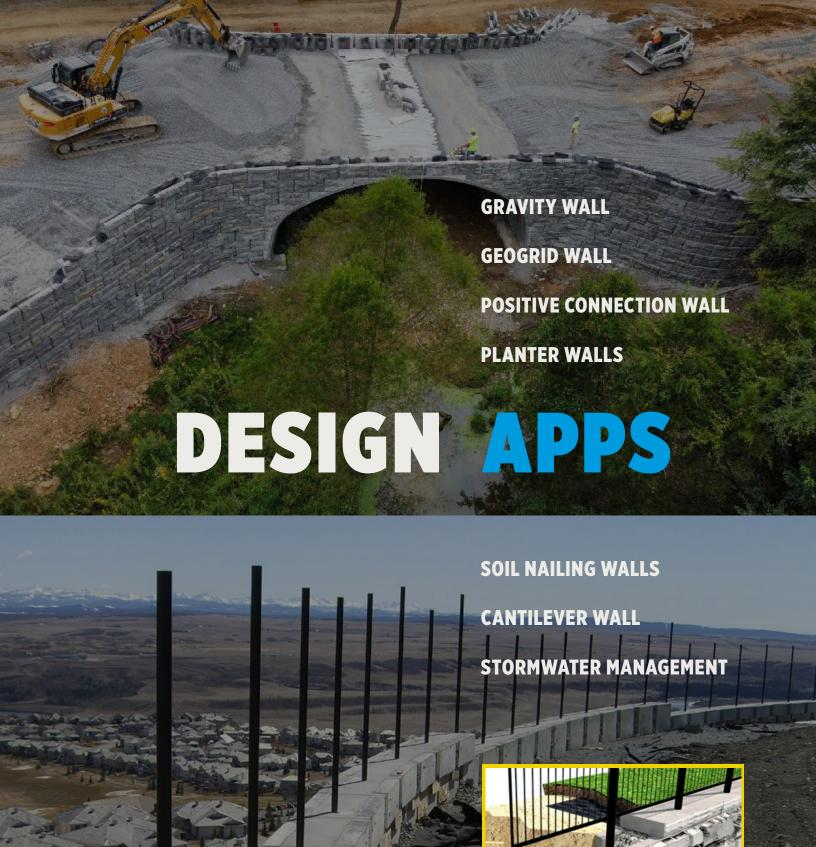
Geogrid is used to reinforce the soil mass behind the MagnumStone® units to create tall retaining wall systems. Geogrid helps resist pressures from loads such as parking lots, roadways, water applications or positive slopes. Geogrid with the appropriate lengths, layers, and compacted backfill materials will resist forces above and behind the wall. The use of Geogrid reinforcements with the MagnumStone® system is highly cost effective for very tall wall structures. For walls higher than 3.0 ft, consult a qualified engineer.











COMMON APPLICATIONS

GRAVITY WALLS

Gravity retaining walls can be built in tight areas with limited excavation space. MagnumStone's gravity retaining wall extenders offer designers the ability to build taller gravity retaining walls by increasing the wall depth in 2 ft. or 4 ft. increments. Gravity extenders deliver impactful performance while further fortifying retaining wall outside corners.



GEOGRID WALLS

Geogrid retaining wall designs are used to reinforce soil mass and help designers build retaining walls that will resist active forces from above and behind the wall. MagnumStone SecureLug connection offers a superior interlock between the specified grids and the block-to-block connection.



TERRACES WITH PLANTERS

Terraced plantable retaining wall designs work in harmony with MagnumStone's big block retaining wall system. The lightweight, large units allow wall designers the flexible solutions with environmental benefits. The hollow core provides a plantable pocket to increase greenery and reduce the spread of heat island effect, commonly found in concrete surfaces.



WATER APPLICATIONS

MagnumStone's hollow core offers internal vertical and horizontal drainage design advantages. This minimizes the effects of hydrostatic pressures behind the wall. MagnumStone's wet-cast units provide durable 4,000 psi (27.5 MPa) concrete that's resistant to freeze-thaw cycles and saturated conditions. MagnumStone blocks are optimal for stormwater management solutions including dry ponds, retention ponds and drainage channels.



For more common applications of MagnumStone retaining walls (Steel/Concrete Walls, Soil Nailing, Steel Grid, Free-Standing Walls) visit magnumstone.com

DESIGN SOFTWARE

The MagnumStone® Wall Designer program is designed with the Engineer in mind. It includes multiple methodologies, MagnumStone® gravity systems, geogrid friction, and positive reinforcement options for the designer to choose from. Select and edit soil information, input loads and slopes above and below the retaining wall.



UNIT SPECIFICATIONS



STANDARD 1370 lbs (621 kgs)

HALF-HIGH

750 lbs (340 kgs)

HALF-WIDE

835 lbs (378 kg)

2 SIDED FREESTANDING

900 lbs (408 kgs)

12"

26"

48"


305mm

660mm

1220mm



STANDARD BASE 1345 lbs (610 kgs)



STANDARD TOP 1220 lbs (553 kgs)



	Height
	Depth
	Face Width
	Back Width
	Face Area

HALF-HIGH TOP
680 lbs (308 kgs)

Height	12"	305mm
Depth	24"	610mm
Face Width	48"	1219mm
Back Width	39"	991mm
Face Area	4 sq ft	0.37 m2
Setback	2.4°	



HALF-WIDE TOP 760 lbs (345 kgs)





HALF-HIGH BASE

725 lbs (328 kgs)

HALF-WIDE BASE 823 lbs (373 kgs)



305mm

660mm

1220mm

3 SIDED FREESTANDING 900 lbs (408 kgs)

12"

26"

Height

Depth

Width



Height	24"	610mm
Depth	24"	610mm
Back Width	30"	762mm



2FT EXTENDER

520 lbs (236 kgs)

4FT EXTENDER 820 lbs (372 kgs)

Height	24"	610mm
Depth	48"	1219mm
Back Width	30"	762mm



Height

Depth

Width

CORNER/END 340 lbs (154 kgs)

Height	24"	610mm
Depth	8"	203mm
Top Width	2"	51mm
Bottom Width	4"	102mm



HALF-HIGH CORNER/END

170 lbs (77 kgs)

Height	12"	305mm
Depth	9"	229mm
Top Width	3"	76mm
Bottom Width	4"	102mm



STEP/CAP 580 lbs (263 kgs)

Height	6"	152mm
Depth	24"	609mm
Width	48"	1219mm



A full list of specifications can be found on:

magnumstone.com



Dimensions and weights may vary. Please check with local producer.





Toll Free: 1-800-939-9193

Email: info@cornerstonewallsolutions.com

magnumstone.com







