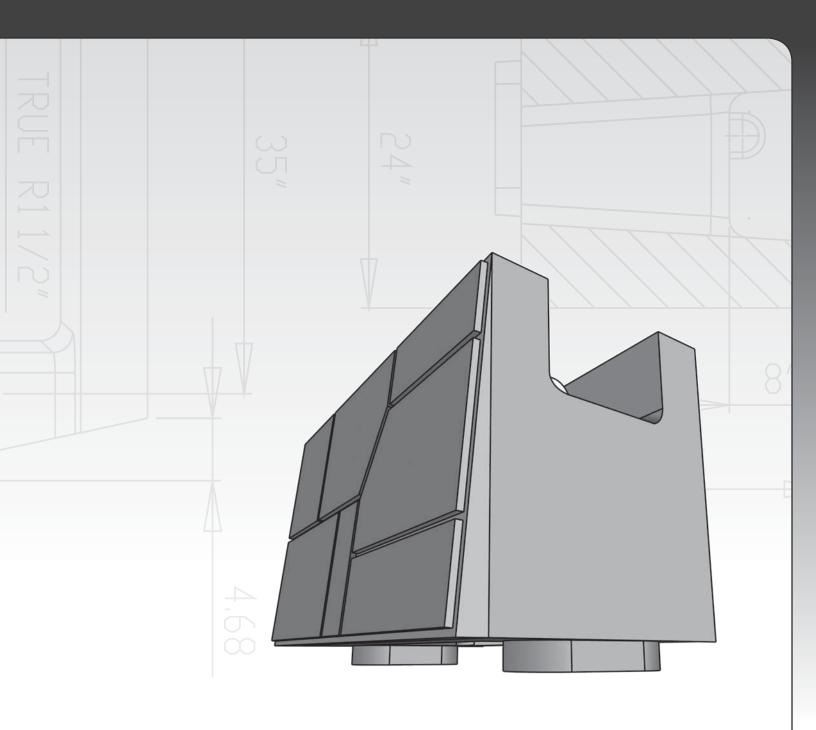
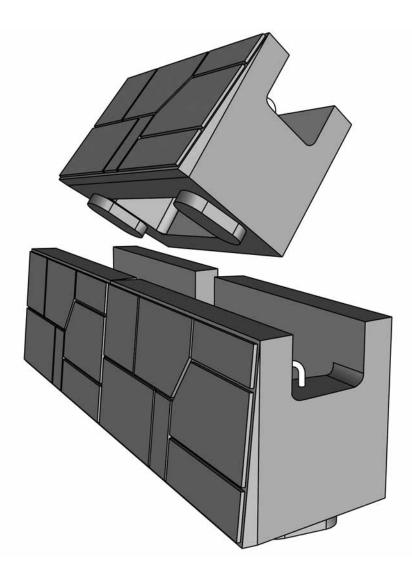
MAGNUMSTONE[™]

By CornerStone Wall Solutions Inc.

TECHNICAL REFERENCE MANUAL



3D Drawings I Unit Specifications I Cross Sections I Design Charts I Details



Our MagnumStone[™] product is a large block, hollow core, wet-cast segmental retaining wall system that uses nearly half the amount of concrete per face foot when compared to traditional solid systems. The environmental and economical advantages of the pre-cast hollow block MagnumStone[™] product are unprecedented in the retaining wall industry. Because of its size and design flexibility, MagnumStone[™] is ideal for almost any retaining wall project from residential to large commercial installations.

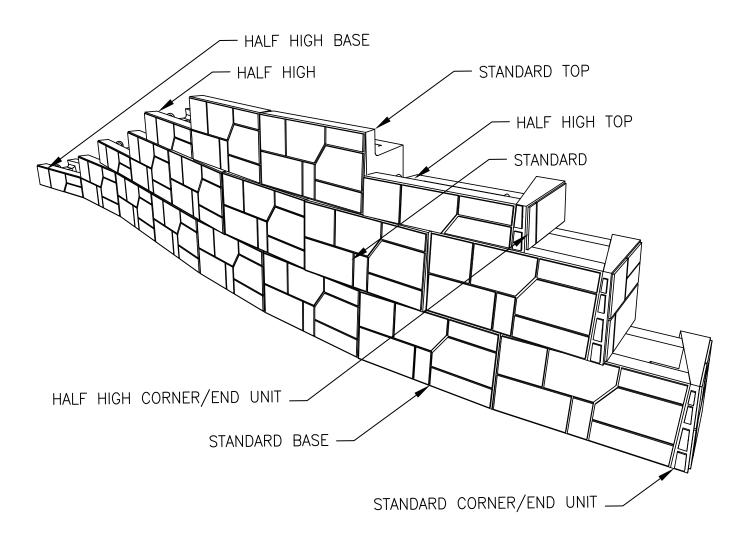
Unit to unit connection uses our patented, mortarless, SecureLug[™] interlock system (no expensive, time consuming pins or clips.) and are light enough that they can be moved two at a time with lighter machinery such as a standard Bobcat.

A wet cast segmental retaining wall product provides freeze/thaw durability advantages over competing products, a critical factor for the Departments Of Transport work that MagnumStone $^{\text{TM}}$ is very well suited for. The wet-cast process also allows for unique through-wall applications, face options and logo details for any type of project.

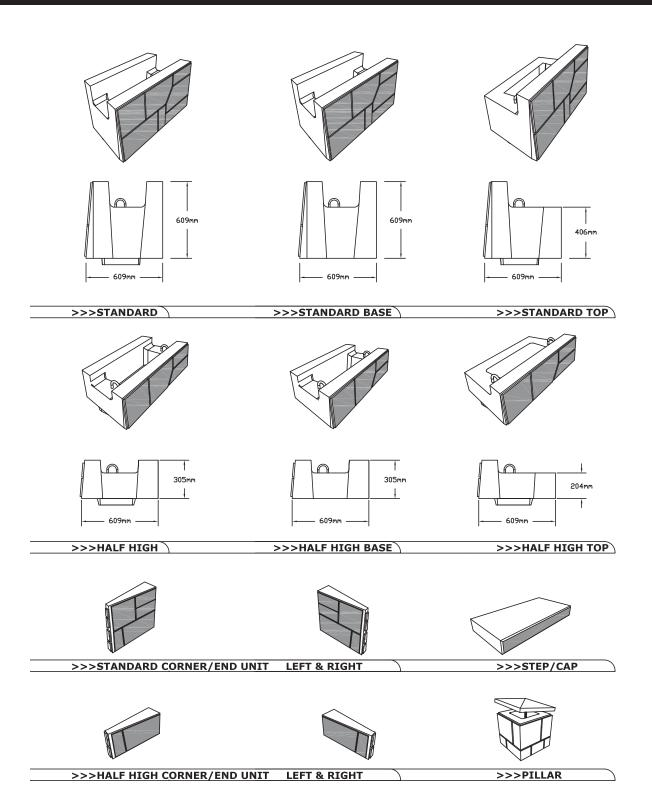
> > MagnumStone™ Technical Reference Index

The System	2
The Units	3
Standard Unit	4
Standard Base Unit	5
Standard Top Unit	6
Half High Unit	7
Half High Base Unit	8
Half High Top Unit	9
Corner/End Units	10
Step/Cap Unit	11
Pillar & Pillar Cap Unit	12
Double Sided Unit	13
Gravity Wall	14
Gravity Wall Charts	15
4.0 Ft Plantable Wall	18
4.0 Ft Plantable Wall Charts	19
6.0 Ft Plantable Wall	20
6.0 Ft Plantable Wall Charts	21
Geogrid Wall	22
Mechanical Geogrid Wall	23
Cantilevered Wall	24
Free Standing / Double Sided Wall	25
Water Application/Drainage	26
Steal Grid Wall	27
Soil Nailing	28
Top of Wall Details	29

> > MagnumStone[™] System

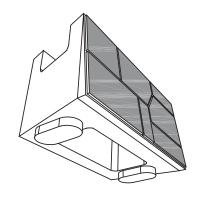


> > MagnumStone™ Units

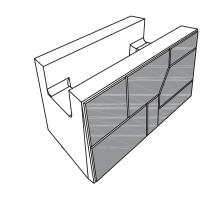


Weights and dimensions are nominal. Specifications may change. Verify exact information with your local producer.

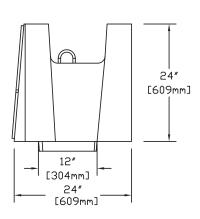
> > MagnumStone™ Standard Unit

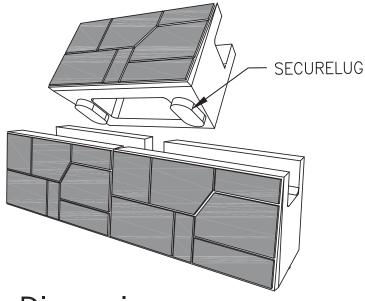


>>>ISOMETRIC BOTTOM VIEW



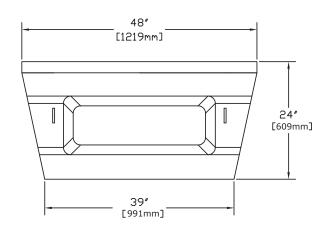
>>>ISOMETRIC TOP VIEW





Dimensions

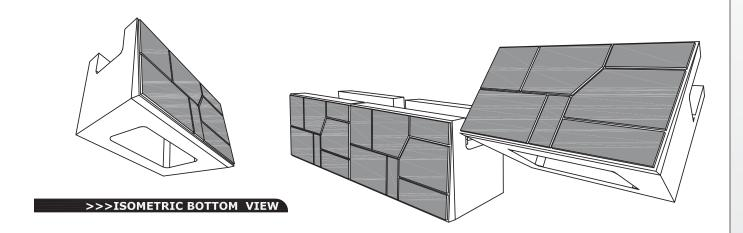
Face Width	48"	1219mm
Back Width	29"	991mm
Depth	24"	609mm
Height	24"	609mm
Face Area	8 sq ft 4.5	0.74 sq m
Batter	4.5°	2.0"/Unit
Vertical	0°	0"/Unit
Weight	1345 lbs	621Kg

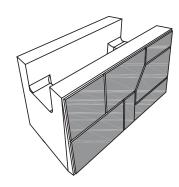


>>>SIDE VIEW

>>> TOP VIEV

> > MagnumStone™ Standard Base Unit

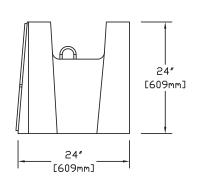


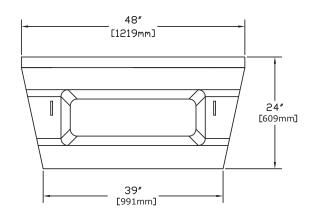


Dimensions

48" Face Width 1219mm 39" Back Width 991mm Depth 24" 609mm Height 24" 609mm Face Area 8 sq ft 0.74 sq m 4.5° 2.0"/Unit Batter 0° 0"/Únit Vertical Weight 1345lbs 621Kg

>>>ISOMETRIC TOP VIEW

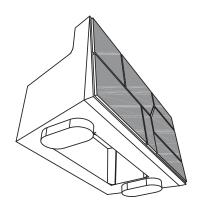




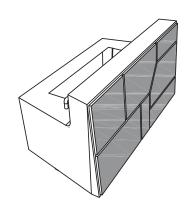
>>>SIDE VIEW

>>> TOP VIEW

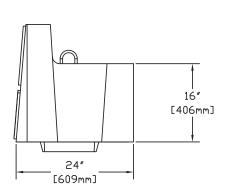
> > MagnumStone™ Standard Top Unit



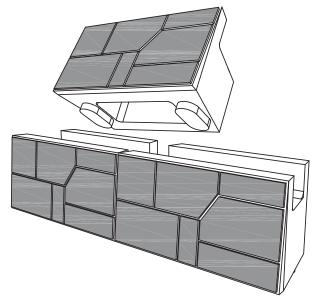
>>>ISOMETRIC BOTTOM VIEW



>>>ISOMETRIC TOP VIEW

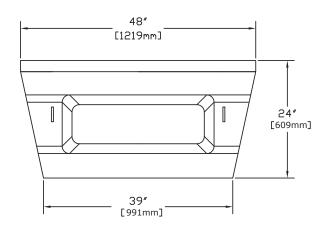


>>>SIDE VIEW



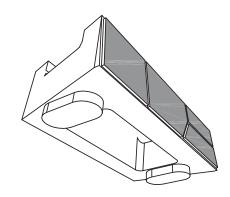
Dimensions

48" Face Width 1219mm Back Width 39" 991mm 24" Depth 609mm 24" 609mm Height 8 sq ft 0.74 sq m Face Area 4.5° 2.0"/Unit Batter 0° 0"/Únit Vertical Weight 1220lbs 553Kg

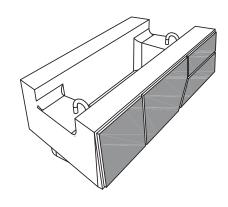


>>> TOP VIEW

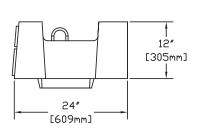
> > MagnumStone™ Half High Unit

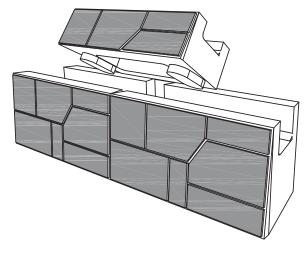


>>>ISOMETRIC BOTTOM VIEW



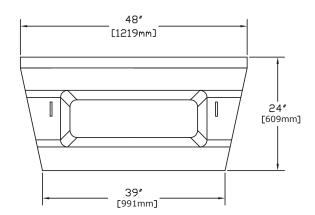
>>>ISOMETRIC TOP VIEW





Dimensions

Face Width	48"	1219mm
Back Width	39"	991mm
Depth	24"	609mm
Height	12"	305mm
Face Area	4 sq ft	0.37sq m
Batter	4.5°	1.0"/Unit
Vertical	0°	0"/Unit
Weight	750lbs	340Kg

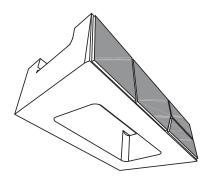


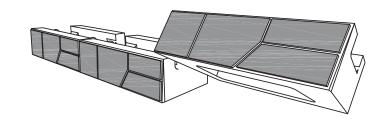
>>>SIDE VIEW

>>> TOP VIEW

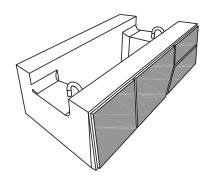
Weights and dimensions are nominal. Specifications may change. Verify exact information with your local producer.

> > MagnumStone™ Half High Base Unit

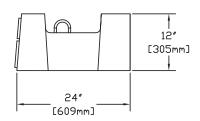




>>>ISOMETRIC BOTTOM VIEW

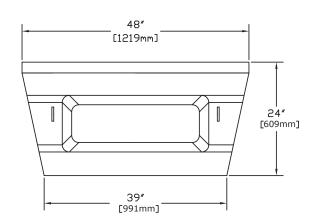


>>>ISOMETRIC TOP VIEW



Dimensions

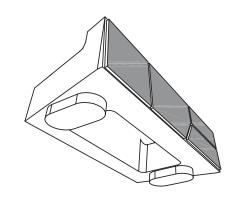
Face Width Back Width Depth Height Face Area Batter Vertical	48" 39" 24" 12" 4 sq ft 4.5° 0°	1219mm 991mm 609mm 305mm 0.37sq m 1.0"/Unit 0"/Unit
Weight	725lbs	328Kg



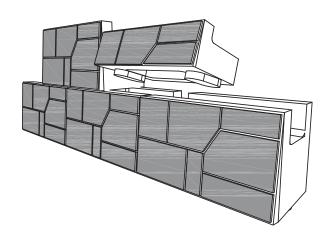
>>>SIDE VIEW

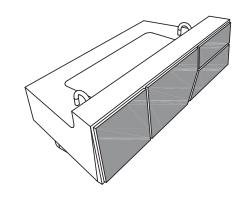
>>> TOP VIEW

> > MagnumStone™ Half High Top Unit

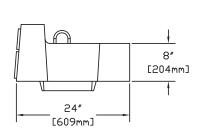


>>>ISOMETRIC BOTTOM VIEW



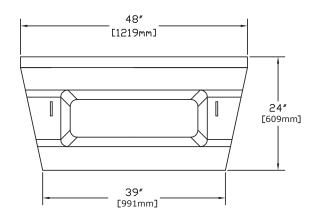


>>>ISOMETRIC TOP VIEW



Dimensions

Face Width	48"	1219mm
Back Width	39"	991mm
Depth	24"	305mm
Height	12"	609mm
Face Area	4 sq ft	0.37sq m
Batter	4.5°	1.0"/Unit
Vertical	0°	0"/Unit
Weight	680lbs	308Kg

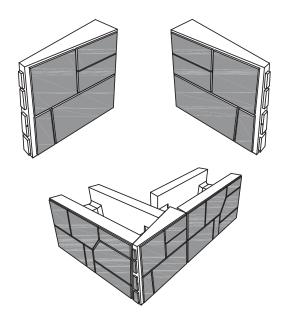


>>>SIDE VIEW

>>> TOP VIEW

Weights and dimensions are nominal. Specifications may change. Verify exact information with your local producer.

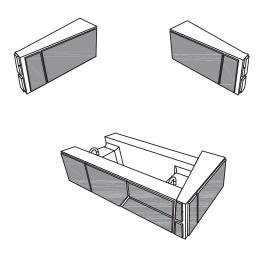
> > MagnumStone™ Corner/End Units



Dimensions

Top Face Width	26"	660mm
Bottom Face Width	28"	711mm
Top Narrow Face	2"	51mm
Bottom Narrow Face	4"	102mm
Height	24"	609mm
Face Area	4.66sq ft	0.434 sq m
Batter	4.5°	2.0"/Unit
Vertical	0°	0"/Unit
Weight	340lbs	154Kg

>>>STANDARD CORNER/END UNIT



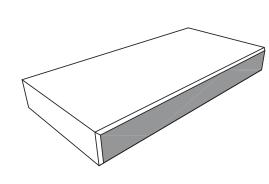
>>>HALF HIGH CORNER/END UNIT

Dimensions

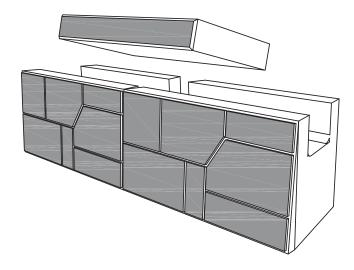
Top Face Width	27"	686mm
Bottom Face Width	28"	711mm
Top Narrow Face	3"	76mm
Bottom Narrow Face	4"	102mm
Height	24"	609mm
Face Area	2.33sq ft	0.217 sq m
Batter	4.5°	1.0"/Unit
Vertical	0°	0"/Únit
Weight	170lbs	77Kg

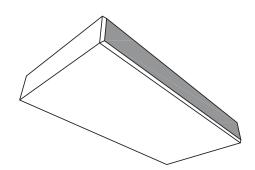
Weights and dimensions are nominal. Specifications may change. Verify exact information with your local producer.

> > MagnumStone[™] Step/Cap Unit



>>>ISOMETRIC BOTTOM VIEW

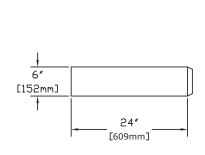


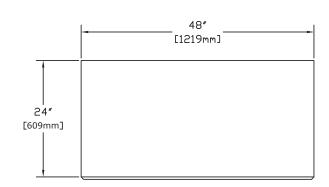


Dimensions

48" Face Width 1219mm 48" Back Width 1219mm 24" Depth 609mm Height 6" 152mm Face Area 2 sq ft 0.186 sq m Weight 290lbs 131Kg

>>>ISOMETRIC TOP VIEW

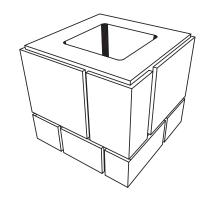




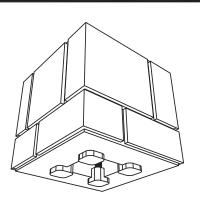
>>>SIDE VIEW

>>> TOP VIEW

> > MagnumStone™ Pillar & Pillar Cap Unit



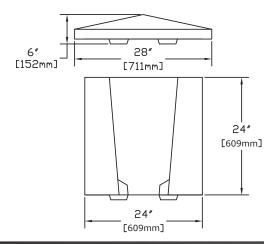
>>>ISOMETRIC BOTTOM VIEW

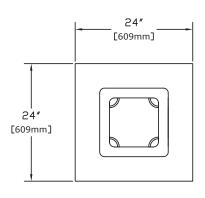


Dimensions

Face Widths 24" 609mm
Height 24" 609mm
Face Area 4 sq ft 0.37 sq m
Batter 0° 0"/Unit
Weight 870lbs 394Kg

>>>ISOMETRIC TOP VIEW



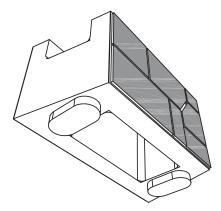


>>>SIDE VIEW

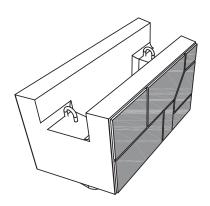
>>> TOP VIEW

12

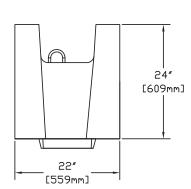
> > MagnumStone™ Double Sided Unit

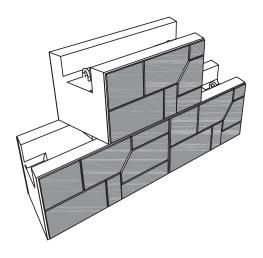


>>>ISOMETRIC BOTTOM VIEW



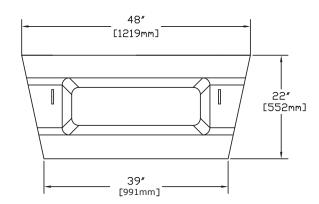
>>>ISOMETRIC TOP VIEW





Dimensions

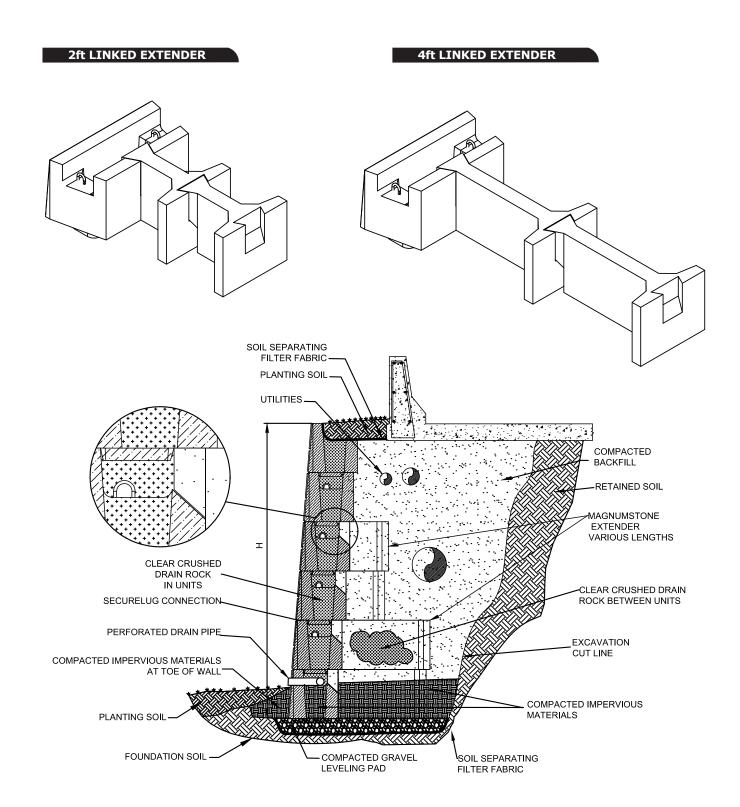
48" Face Width 1219mm 39" Back Width 991mm 22" Depth 559mm Height 24" 609mm 4 sq ft Face Area 0.37sq m 0° 0"/Unit Vertical Weight 1345lbs 625Kg



>>>SIDE VIEW

>>> TOP VIEW

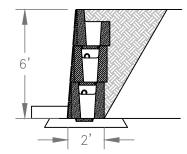
> > MagnumStone™ Gravity Wall

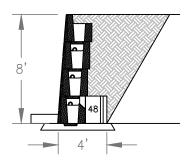


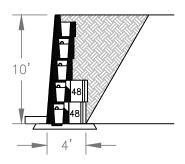
> > MagnumStone™ Gravity Wall Charts

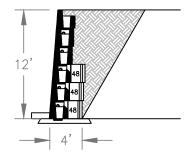
Slope Angle	0 Degrees
Live Load	0 PSF
Retained Soil	34 Degrees
Unit Refill	Crushed Gravel

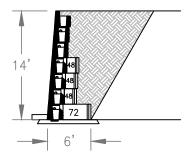
Note: Calculations are for preliminary use only and should not be used for construction without the review of a qualified professional.

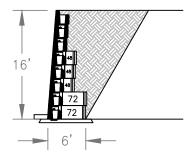


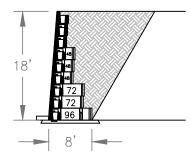


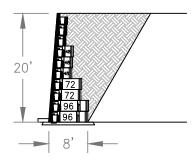


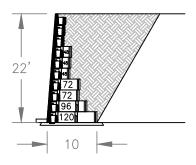


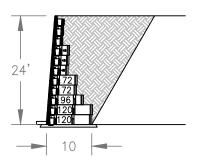








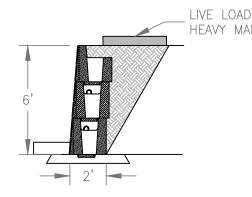


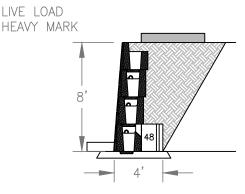


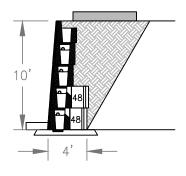
> > MagnumStone™ Gravity Wall Charts

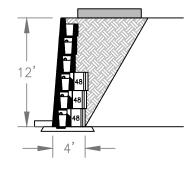


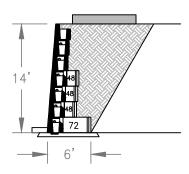
Note: Calculations are for preliminary use only and should not be used for construction without the review of a qualified professional.

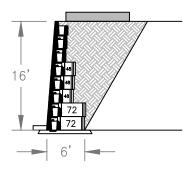


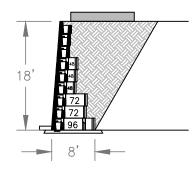


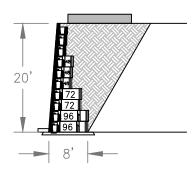


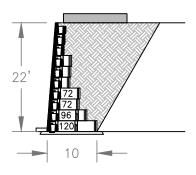


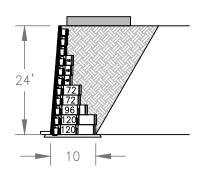








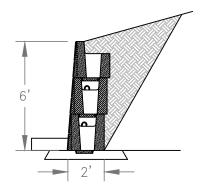


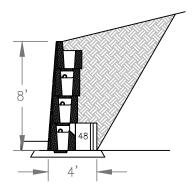


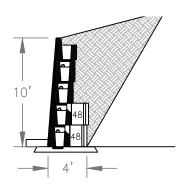
> > MagnumStone™ Gravity Wall Charts

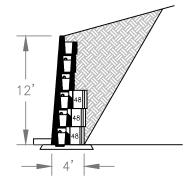


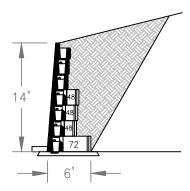
Note: Calculations are for preliminary use only and should not be used for construction without the review of a qualified professional.

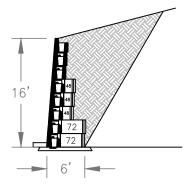


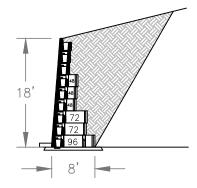


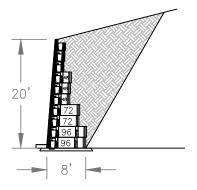


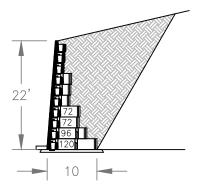


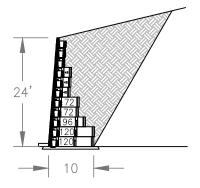






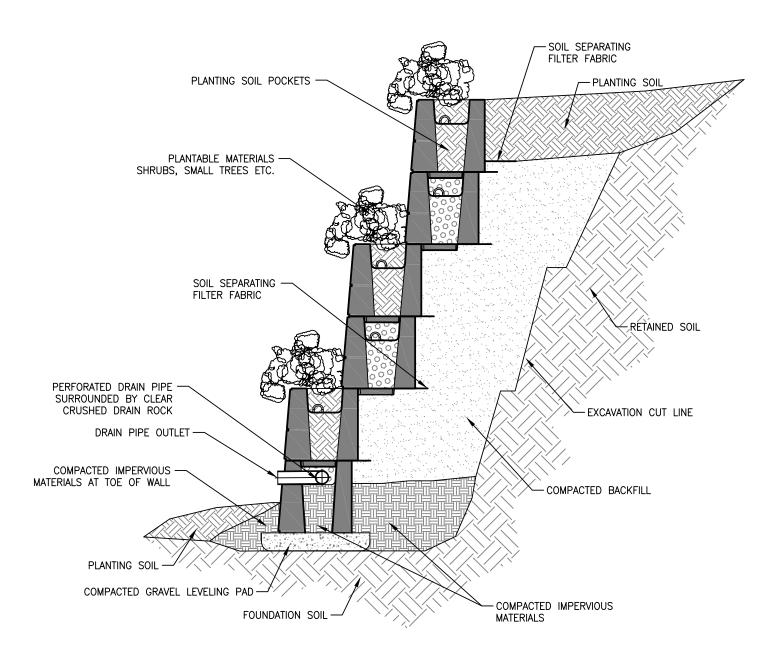




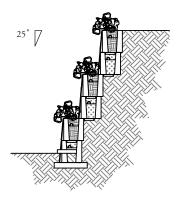


> > MagnumStone™ 4.0 Ft Plantable Wall

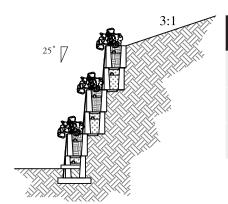
25°



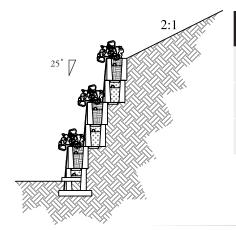
> > MagnumStone™ 4.0 Ft Plantable Wall Charts



Soil Type	Height Exposed	Height Embedded	Total
34° Soil	14.5' (4420mm)	0.8' (244mm)	15.3' (4663mm)
30° Soil	10.8' (3292mm)	0.6' (183mm)	11.4' (3475mm)
26° Soil	8.1' (2469mm)	0.5' (152mm)	8.6' (2621mm)



Soil Type	Height Exposed	Height Embedded	Total
34° Soil	11.8' (3597mm)	0.7' (213mm)	12.5' (3810mm)
30° Soil	8.4' (2560mm)	0.5' (152mm)	8.9' (2713mm)
26° Soil	5.8' (1768mm)	0.5' (152mm)	6.3' (1920mm)

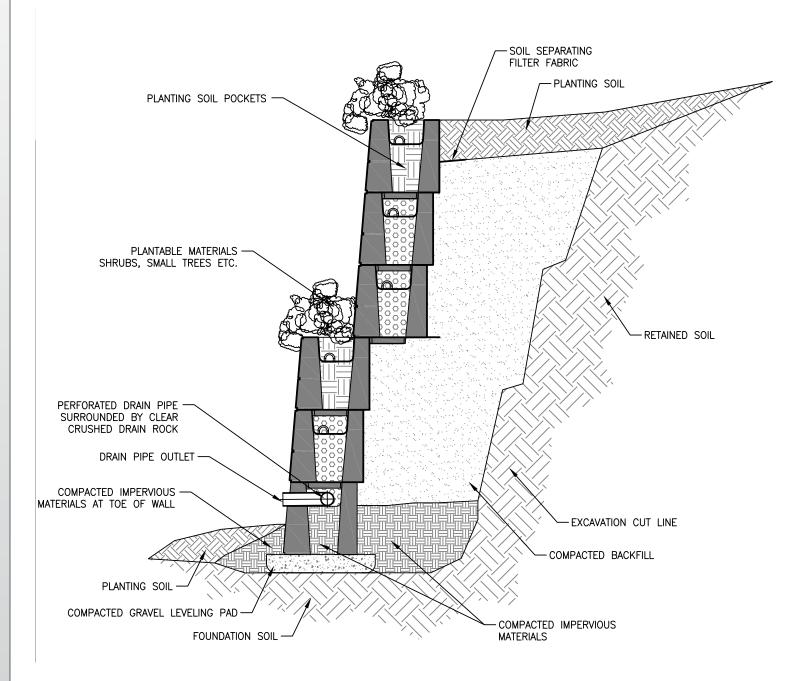


Soil Type	Height Exposed	Height Embedded	Total
34° Soil	9.8' (2987mm)	0.6' (183mm)	10.4' (3170mm)
30° Soil	6.2' (1890mm)	0.5' (152mm)	6.7' (2042mm)
26° Soil	N/A	N/A	N/A

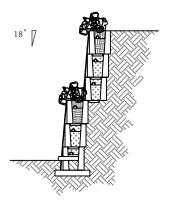
DISCLAIMER. This chart is for initial estimation purposes only. Do not use for final design or construction. Retain a licensed professional engineer to design every wall on a case-by-case basis using site specific criteria. The accuracy and use of this document are the sole responsibility of the user. All calculations were performed based on NCMA methodology using factors of safety of 1.5 for sliding and overturning. The bearing capacity of base soils will be no less than 3,000 pounds per square foot (psf). All soils have been assumed to be less than 125 pounds per cubic foot (pcf). Global Stability Analysis has not been performed.

> > MagnumStone™ 6.0 Ft Plantable Wall

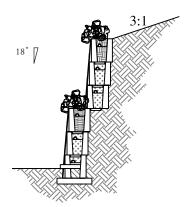
18° /



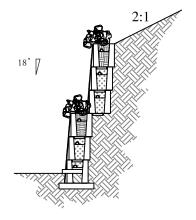
> > MagnumStone™ 6.0 Ft Plantable Wall Charts



Soil Type	Height Exposed	Height Embedded	Total
34° Soil	10.9' (3322mm)	0.6' (183mm)	11.5' (3505mm)
30° Soil	8.5' (2591mm)	0.5' (152mm)	9.0' (2743mm)
26° Soil	6.6' (2012mm)	0.5' (152mm)	7.1' (2164mm)



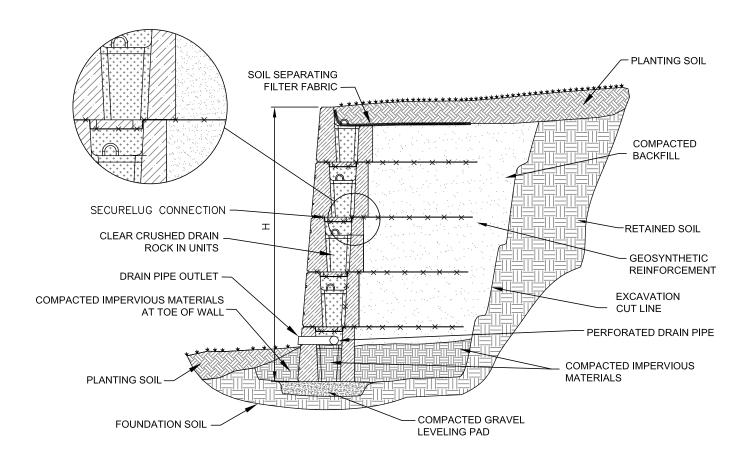
Soil Type	Height Exposed	Height Embedded	Total
34° Soil	8.8' (2682mm)	0.5' (152mm)	9.3' (2835mm)
30° Soil	6.4' (1951mm)	0.5' (152mm)	6.9' (2103mm)
26° Soil	4.7' (1433mm)	0.5' (152mm)	5.2 (1586mm)

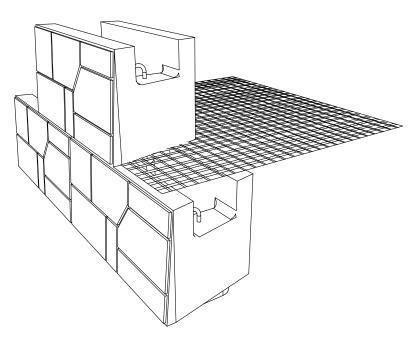


Soil Type	Height Exposed	Height Embedded	Total
34° Soil	7.2' (2195mm)	0.5' (152mm)	7.7' (2347mm)
30° Soil	4.8' (1463mm)	0.5' (152mm)	5.3' (1615mm)
26° Soil	N/A	N/A	N/A

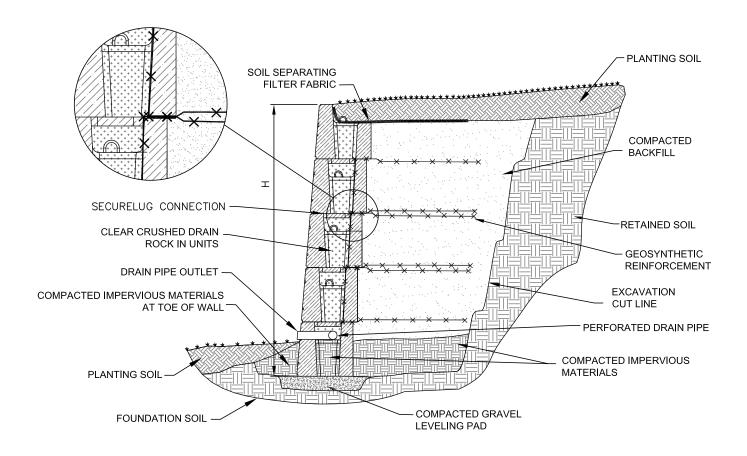
DISCLAIMER. This chart is for initial estimation purposes only. Do not use for final design or construction. Retain a licensed professional engineer to design every wall on a case-by-case basis using site specific criteria. The accuracy and use of this document are the sole responsibility of the user. All calculations were performed based on NCMA methodology using factors of safety of 1.5 for sliding and overturning. The bearing capacity of base soils will be no less than 3,000 pounds per square foot (psf). All soils have been assumed to be less than 125 pounds per cubic foot (pcf). Global Stability Analysis has not been performed.

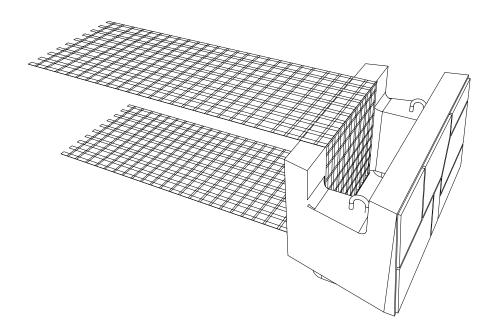
> > MagnumStone™ Geogrid Wall



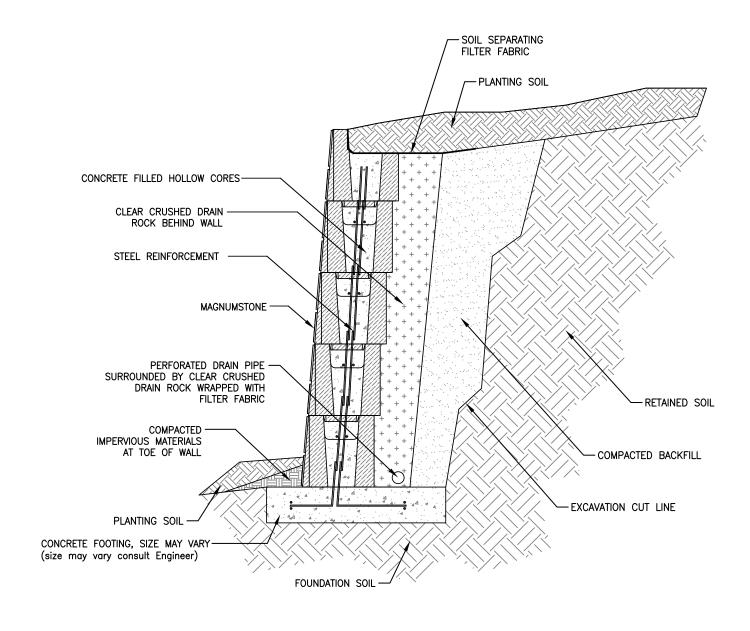


> > MagnumStone™ Mechanical Geogrid Wall

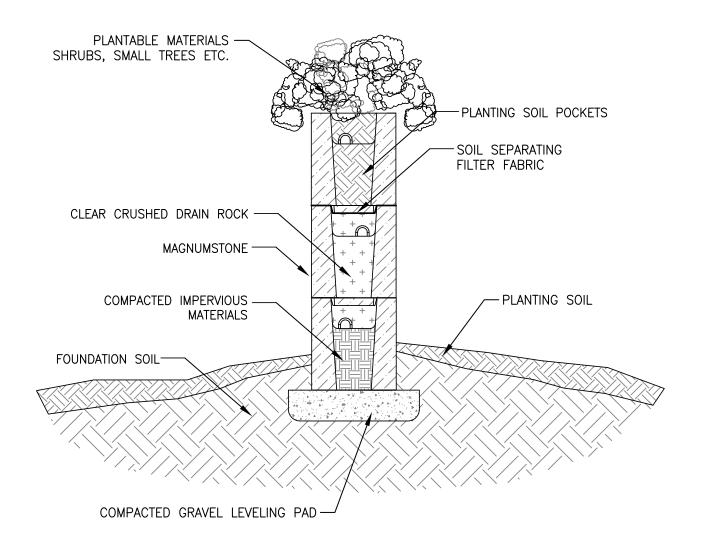


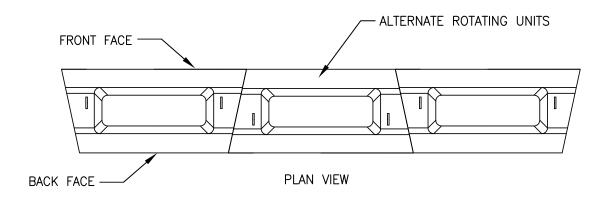


> > MagnumStone™ Cantilevered Wall



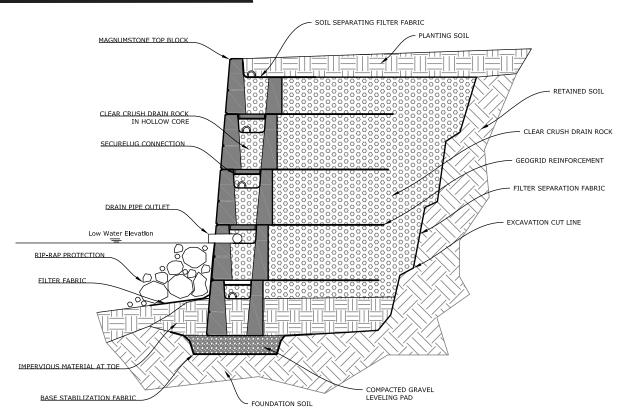
> > MagnumStone™ Free Standing / Double Sided Wall

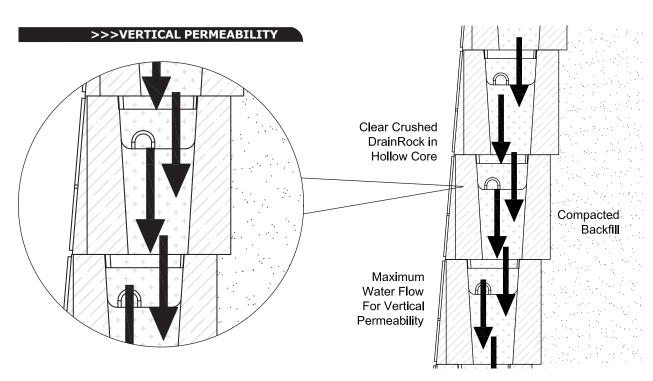





> > MagnumStone™ Water Application / Drainage

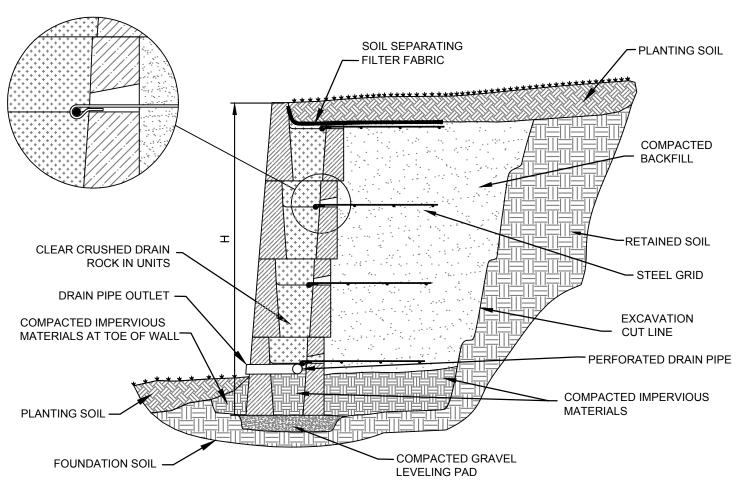
>>>WATER APPLICATION



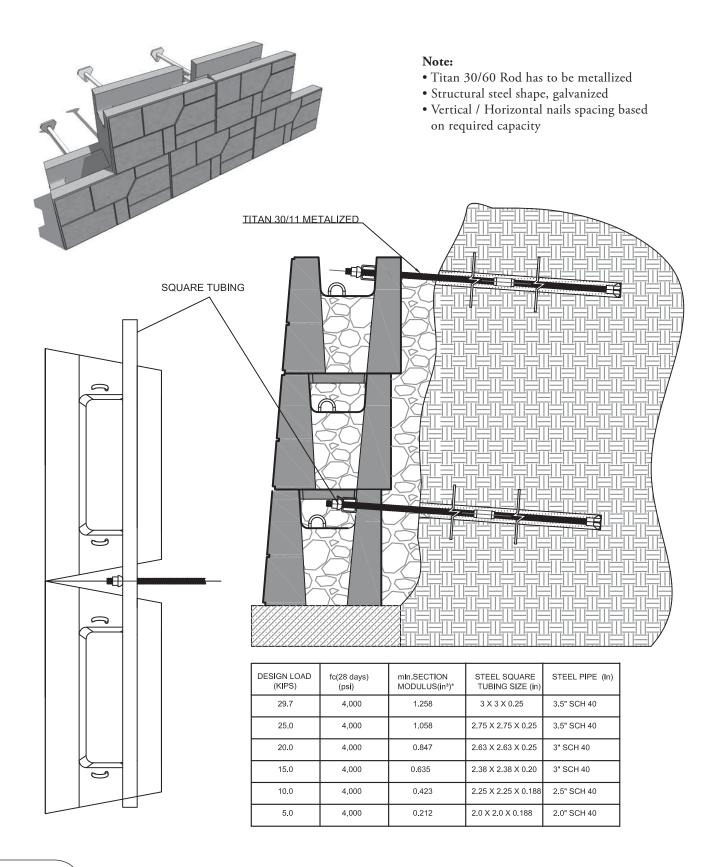


> > MagnumStone[™] Steel Grid Wall

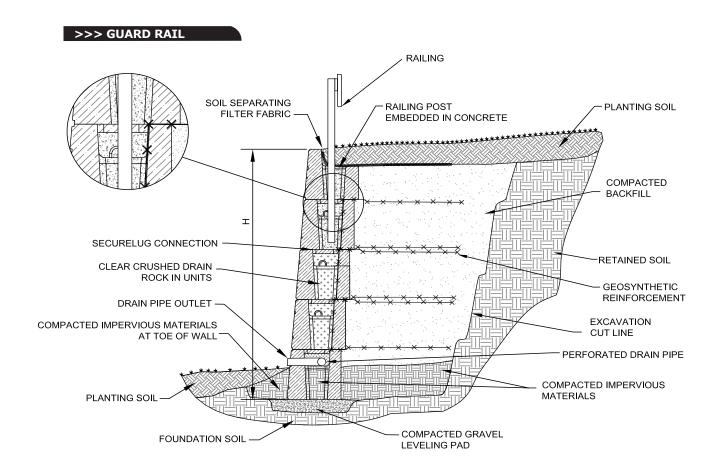


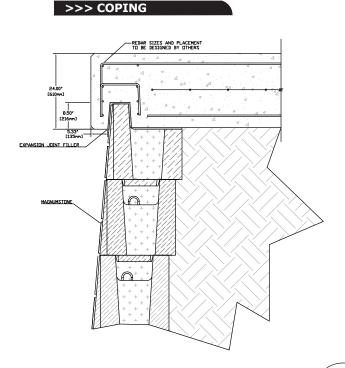


> > MagnumStone™ Soil Nailing



> > MagnumStone™ Top of Wall Details





NOTE: Walls can be vertical or setback.

MagnumStone™ Technical Reference I © CornerStone® Wall Solutions Inc. I magnumstone.com



If you require more information on MagnumStone™ please visit our website at MagnumStone.com



MagnumStone Website



Installation Guide



Sustainability Brochure



General Brochure



Technical Reference



937 Fresno Pl., Coquitlam BC Canada V3J 6G5 TEL 604 939 7999 FAX 604 939 4147

TOLL FREE 800 939 9193